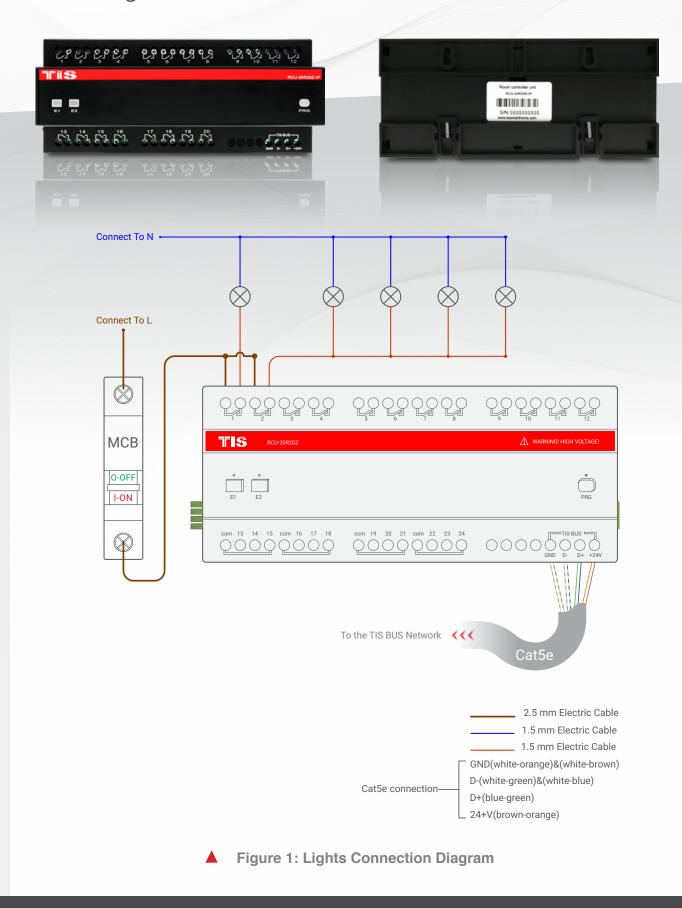


20 INPUTS 20 OUTPUTS WITH IP PORT

Product Diagrams V 1.1

Model: RCU-20R20Z-IP





20 INPUTS 20 OUTPUTS WITH IP PORT

Model: RCU-20R20Z-IP



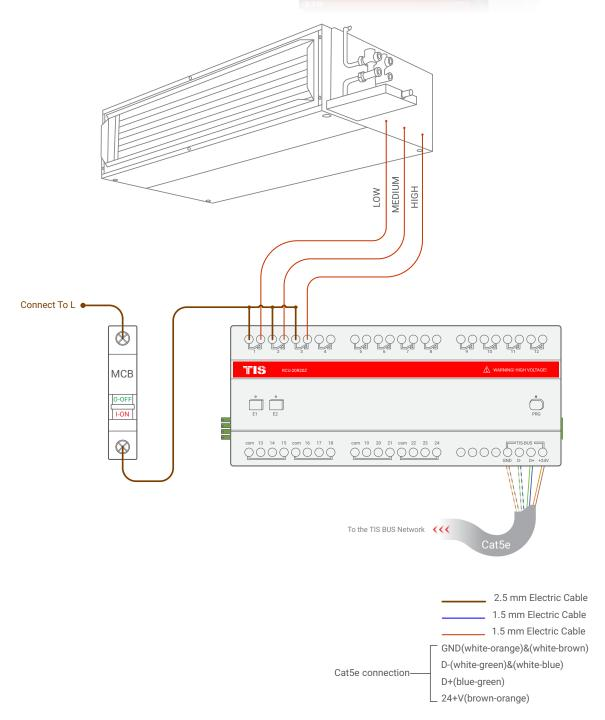


Figure 2: FCU Connection Diagram



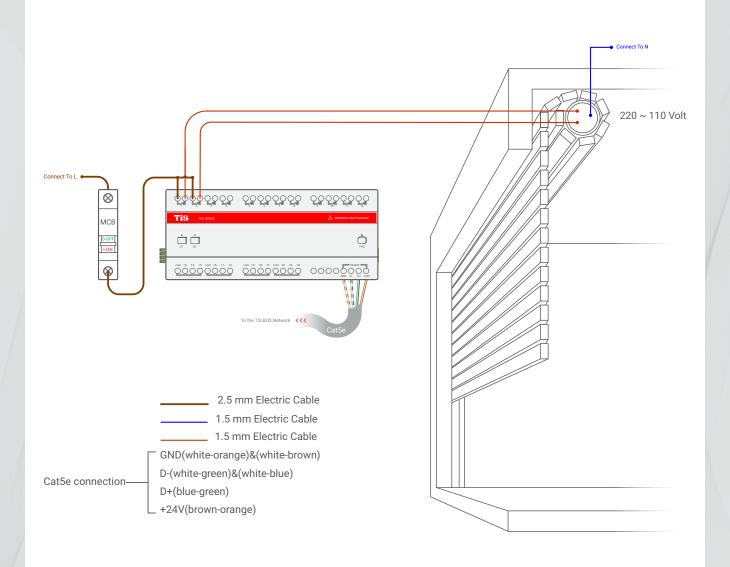
TIS Logo is a Registered Trademark of Texas Intelligent System LLC in the United States of America. This company takes TIS Control Ltd. in other countries. All of the Specifications are subject to change without notice.

SUITE# 610. 860 NORTH DOROTHY DR RICHARDSON TX 75081.USA

RM 1502-p9 Easey CommBldg 253-261 Hennessy Rd Wanchai Hong Kong

20 INPUTS 20 OUTPUTS WITH IP PORT Model: RCU-20R20Z-IP





**Figure 3: Motors Connection Diagram** 



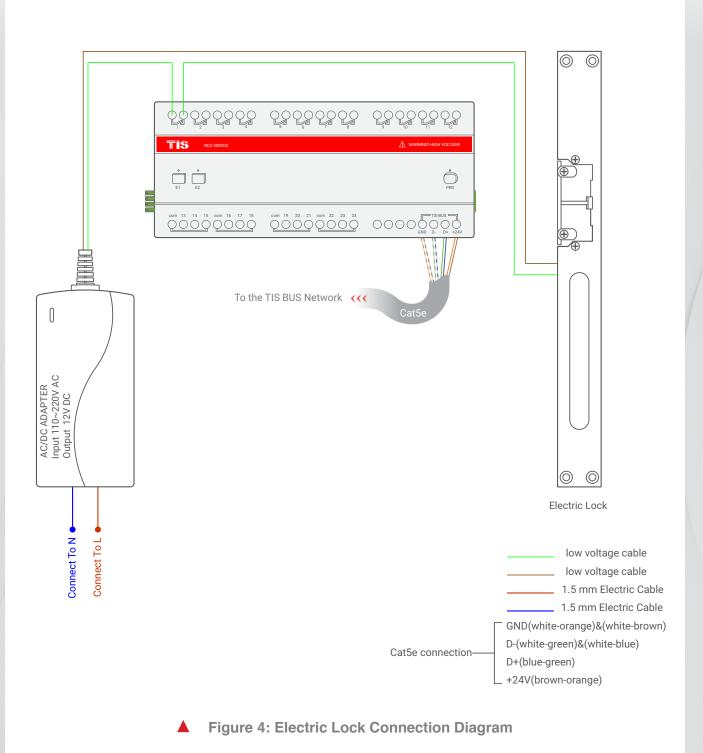
TIS Logo is a Registered Trademark of Texas Intelligent System LLC in the United States of America. This company takes TIS Control Ltd. in other countries. All of the Specifications are subject to change without notice.

SUITE# 610. 860 NORTH DOROTHY DR RICHARDSON TX 75081.USA

RM 1502-p9 Easey CommBldg 253-261 Hennessy Rd Wanchai Hong Kong

20 INPUTS 20 OUTPUTS WITH IP PORT Model: RCU-20R20Z-IP







TIS Logo is a Registered Trademark of Texas Intelligent System LLC in the United States of America. This company takes TIS Control Ltd. in other countries. All of the Specifications are subject to change without notice.

SUITE# 610. 860 NORTH DOROTHY DR RICHARDSON TX 75081.USA

RM 1502-p9 Easey CommBldg 253-261 Hennessy Rd Wanchai Hong Kong

20 INPUTS 20 OUTPUTS WITH IP PORT Model: RCU-20R20Z-IP



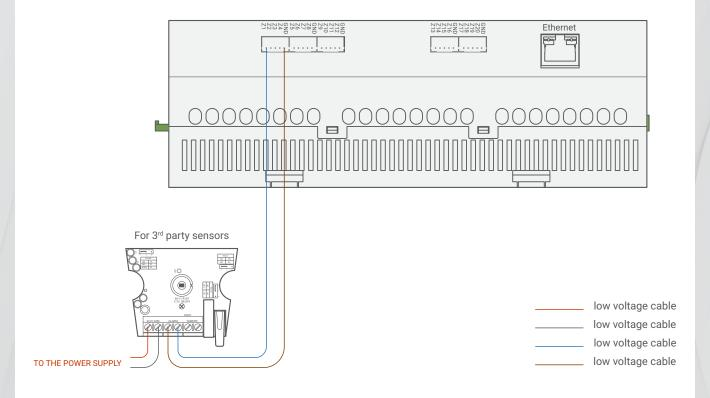


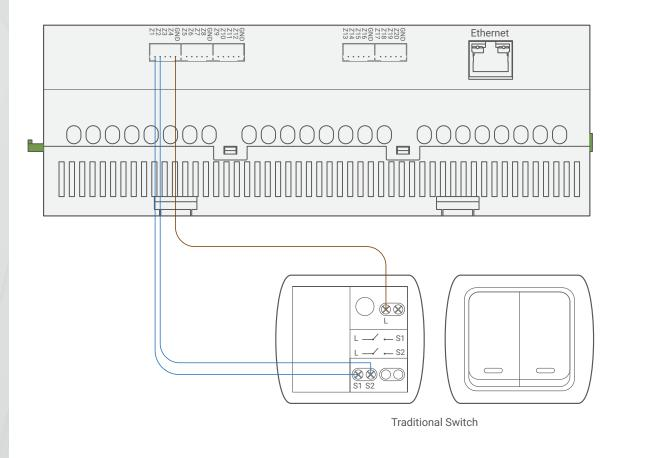
Figure 5: 3<sup>rd</sup> Party Sensor Connection Diagram



20 INPUTS 20 OUTPUTS WITH IP PORT

Model: RCU-20R20Z-IP





low voltage cable low voltage cable

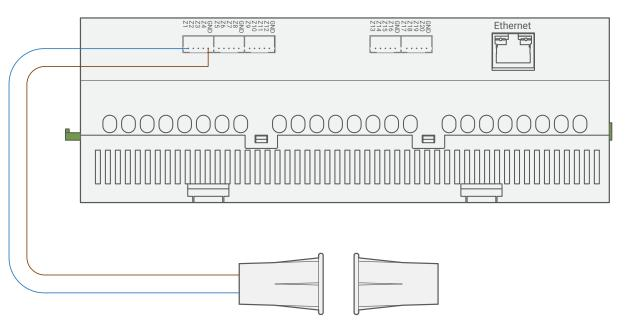
**Figure 6: Traditional Light Switch Connection Diagram** 





20 INPUTS 20 OUTPUTS WITH IP PORT Model: RCU-20R20Z-IP





**Door Magnet Contact** 

low voltage cable low voltage cable

**Figure 7: Magnetic Door Contact Connection Diagram** 

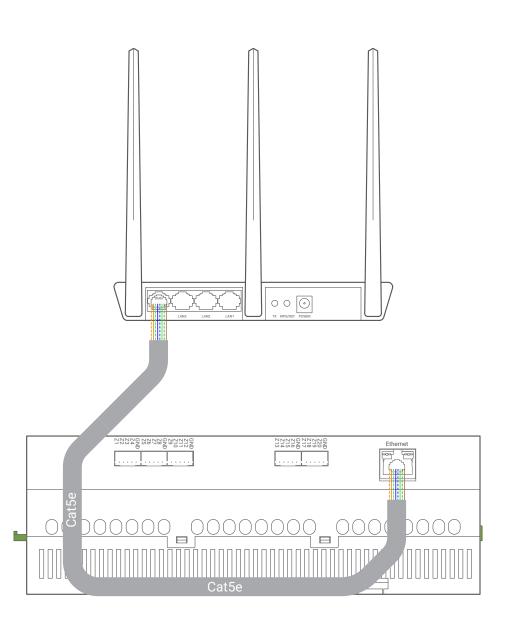


RICHARDSON TX 75081.USA



20 INPUTS 20 OUTPUTS WITH IP PORT Model: RCU-20R20Z-IP





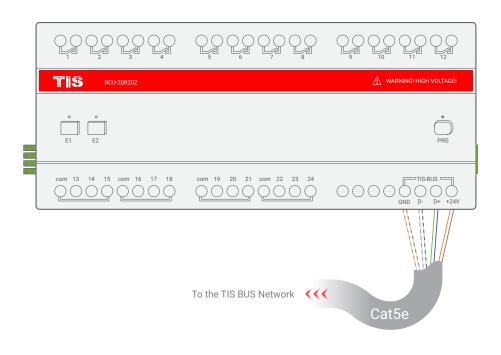
**Figure 8: Ethernet Router Connection Diagram** 






20 INPUTS 20 OUTPUTS WITH IP PORT Model: RCU-20R20Z-IP







▲ Figure 9: Module's Bus Connection Color Coding





20 INPUTS 20 OUTPUTS WITH IP PORT Model: RCU-20R20Z-IP



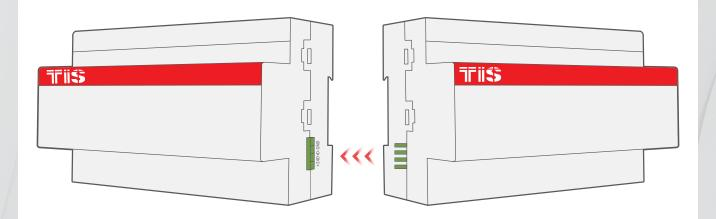


Figure 10: DIN-Rail Bus Module Configuration Diagram

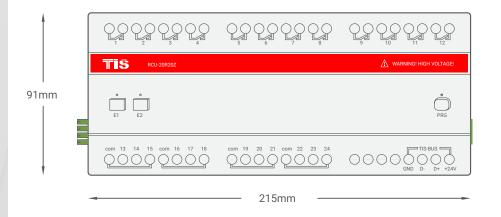


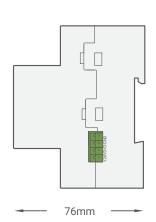
RICHARDSON TX 75081.USA



20 INPUTS 20 OUTPUTS WITH IP PORT Model: RCU-20R20Z-IP







▲ Figure 11: Module's Dimension Diagram

