

Player / Amplifier 1 Zone 5 Sources

Product Diagrams V 1.1

Model: AMP-5S1Z-MTX







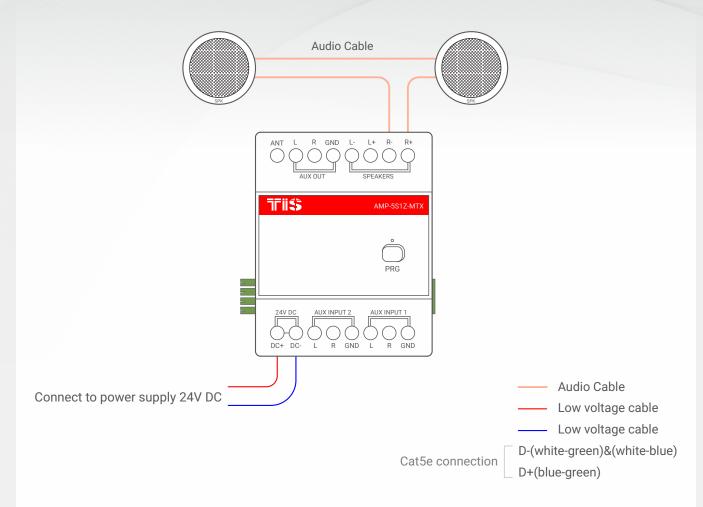


Figure 1: Ceiling-Mount Speaker Connection Diagram (Series Circuit)

Player / Amplifier 1 Zone 5 Sources

Model: AMP-5\$1Z-MTX





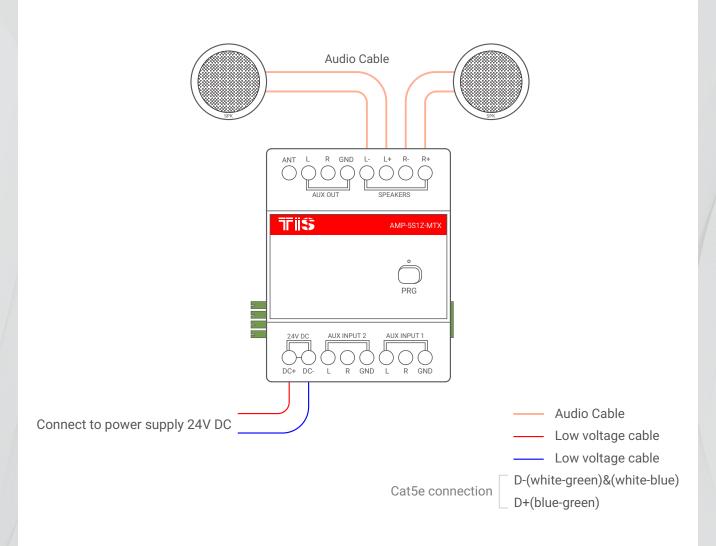


Figure 2: Ceiling-Mount Speaker Connection Diagram (Parallel Circuit)

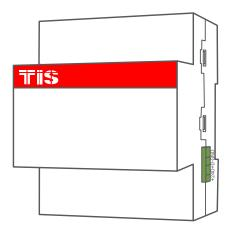


Player / Amplifier 1 Zone 5 Sources

Model: AMP-5\$1Z-MTX







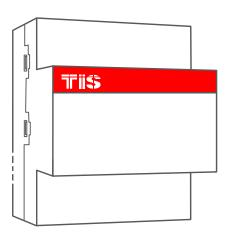


Figure 4: DIN-Rail Bus Module Configuration Diagram

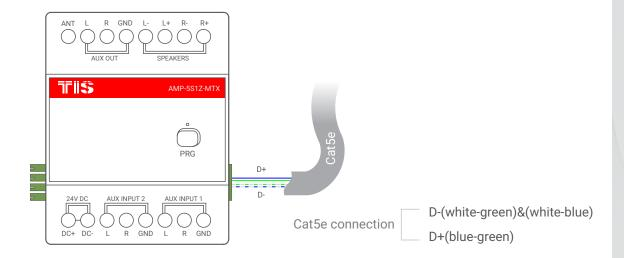


Figure 3: Bus Connection Color Coding

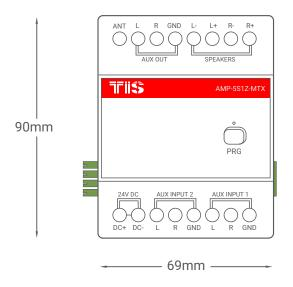


Player / Amplifier 1 Zone 5 Sources

Model: AMP-5S1Z-MTX







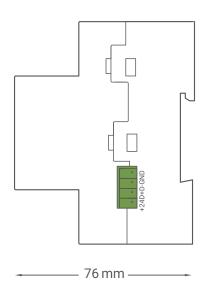


Figure 5: Module Dimensions

